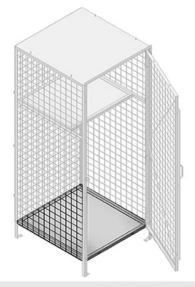




cogan.com



BOTTOM SHELVES

Description

Bottom shelves are made of $2'' \times 2'' \times 10$ GA welded wire mesh or 16GA sheet metal framed in $1 \frac{1}{4}'' \times 1 \frac{1}{4}'' \times 12$ GA structural angle.

16GA SHEET METAL BOTTOM SHELF

PRODUCT INFORMATION

Specifications

Shelf Depth 1'-0", 1'-6", 2'-0", 2'-6", 3'-0", 3'-6", 4'-0".

Shelf Width 1'-0", 1'-6", 2'-0", 2'-6", 3'-0", 3'-6", 4'-0"

Finish Powder-coated

Materials 2" x 2" x 10GA Steel Wire or 16GA Sheet Metal

Frame Material Structural Angle 1 1/4" x 1 1/4" x 12GA

COLORS




Cogan Grey (Side Panels, Doors, and Shelves) Electro-Galvanized (Roof and Back Panels)



cogan.com

SIZES

Please consult the table below for a complete list of dimensions.





Anchoring Bracket



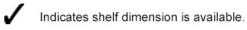


Shelves are available in 2" x 2" x 10GA welded wire mesh (most economical) and also 16GA sheet metal

| W | 1'- 0" | 1'- 6" | 2'- 0" | 2'- 6" | 3'- 0" | 3'- 6" | 4'- 0" |
|--------|--------|--------|--------|--------|--------|--------|--------|
| 1'- 0" | / | / | / | / | / | / | / |
| 1'- 6" | 2000 | 500000 | 7 | 2000 | | F | |
| 2'- 0" | / | / | / | / | / | / | / |
| 2'- 6" | / | / | / | / | / | / | / |
| 3'- 0" | 0 | 100 | // | | 100 | 15 15 | 10 |
| 3'- 6" | | | | | | | |
| 4'- 0" | | 1 | | | 100 | 1000 | 100000 |

Support L- Angle For the Fixed Bottom Shelf





Indicates shelf dimension is not available.